

Leicestershire Partnership

A kit to help you take care of yourself





What's inside?

Staying healthy

Advice on how to stay healthy and feeling good

Handling your emotions

How to look after your emotions through relaxation and breathing exercises

Saying goodbye to your worries

Ways to help you release and ease your worries

Staying connected

Conversation starters and how to keep in touch with family and friends

Things to do

Fun activities to keep you entertained

Staying healthy



Exercise

Going for a walk,



playing on your bike or scooter, or running around your garden is great for your body and mind.

Sleep

Try to go to bed and get up at the same time.

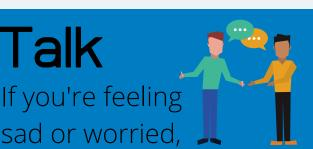
Feel good

Do things that make you feel good, like reading a book, having a dance, baking some cakes or watching a film

Be kind

Think about things you could do to help around the house, call someone who might be lonely or help out a neighbour.

Talk



talk to a grownup about this. It's okay to be scared, angry, worried and upset

Handling your emotions



How do you feel today?



Very sad because:

Sad because:



Okay because:

Happy because:

Very happy because:

How to relax

Simple breathing exercises for all the family to try



Exercise One: The Mountain



1. Image a mountain. You can close your eyes if you want to



2. Imagine you are walking up this mountain. As you walk up, breathe in to the count of 5



3. Imagine you are now at the top of the mountain. Hold this breathe to the count of 5

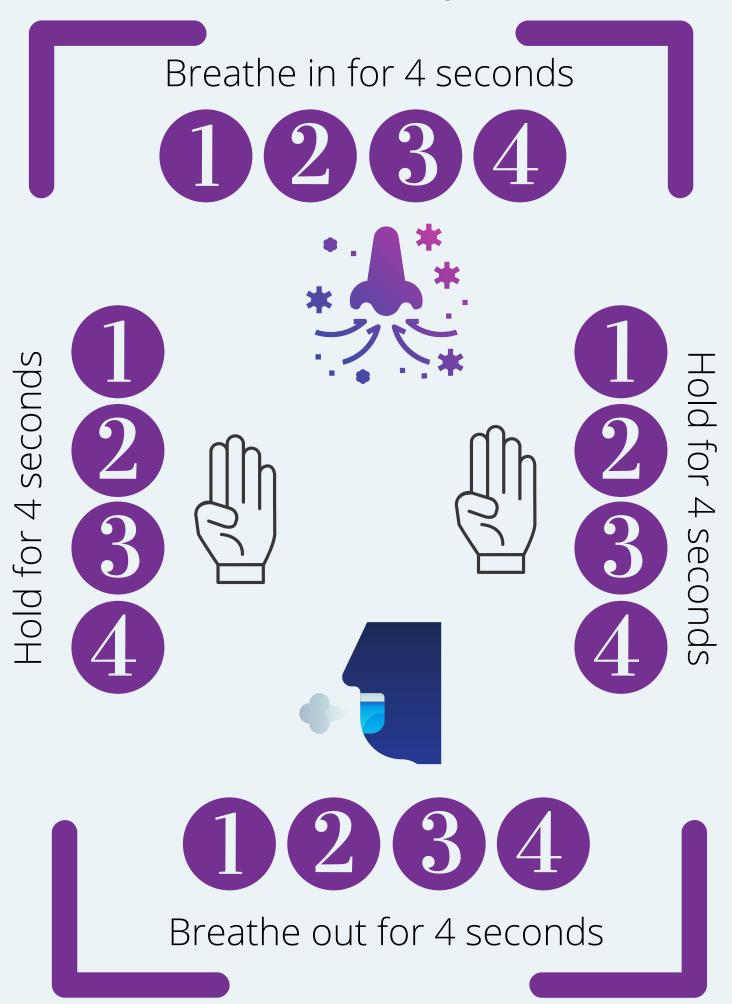


4. Imagine you are walking down the other side of the mountain. Slowly breathe out to the count of 5

5. Repeat steps one to four until you start to feel more relaxed

Exercise Two: Square Breathing

You can use this when feeling stressed or anxious



Exercise Three: Belly Breathing

Step One

- Sit up straight in your chair or lie down if you prefer.

- Make sure you are comfy
- Keep your shoulders back
- Let your arms and legs go floppy
- Let your body feel floppy





Step Two

- Think about your breathing
- Put one hand on your chest and
- one on your tummy
- Breathe in and out slowly 3
- times and try not to move your chest

Step Three

 Take a breathe into your tummy and feel your tummy grow and push out

- Keep your hand on your chest still
- Breathe out slowly and pull your tummy in

Step Four

- Try this breathing until your chest is still and your tummy moves

Exercise Four: Supple stretch

Step One

- Sit up straight in your chair or lie down if you prefer.

- Close your eyes, be still and pretend your bones are made of loose elastic

- Let your legs and arms be floppy and loose

- Let your tummy, neck, head and whole body feel floppy

Step Two

Imagine someone is now pulling your arms gently, and someone else is pulling your feet
You are stretching longer and longer
Your elastic bones and muscles are being stretched out, longer and longer

Step Three

- Take a few seconds to stretch and feel like you're growing

- PING.... someone lets go of your arms and legs

- Let all of your bones and muscles relax as you become floppy again

Exercise Five: 5,4,3,2,1

Work through the five senses to calm you in difficult or stressful situations

Look

What five things can you see? Say them out loud, for example, 'I see a phone', 'I can see a pen



What four things can you hear? It could be birds singing outside or your parents talking



Feel

Pay attention your body and think about three things you can touch or feel. For example, ' I can feel a cold drink in my water bottle' Smell

What two things can you smell? This could be your dinner cooking in the kitchen or freshly cut grass outside





Taste

What one thing can you taste, or would love to taste right now? It could be something you're eating now or your favourite food

Take a deep breath

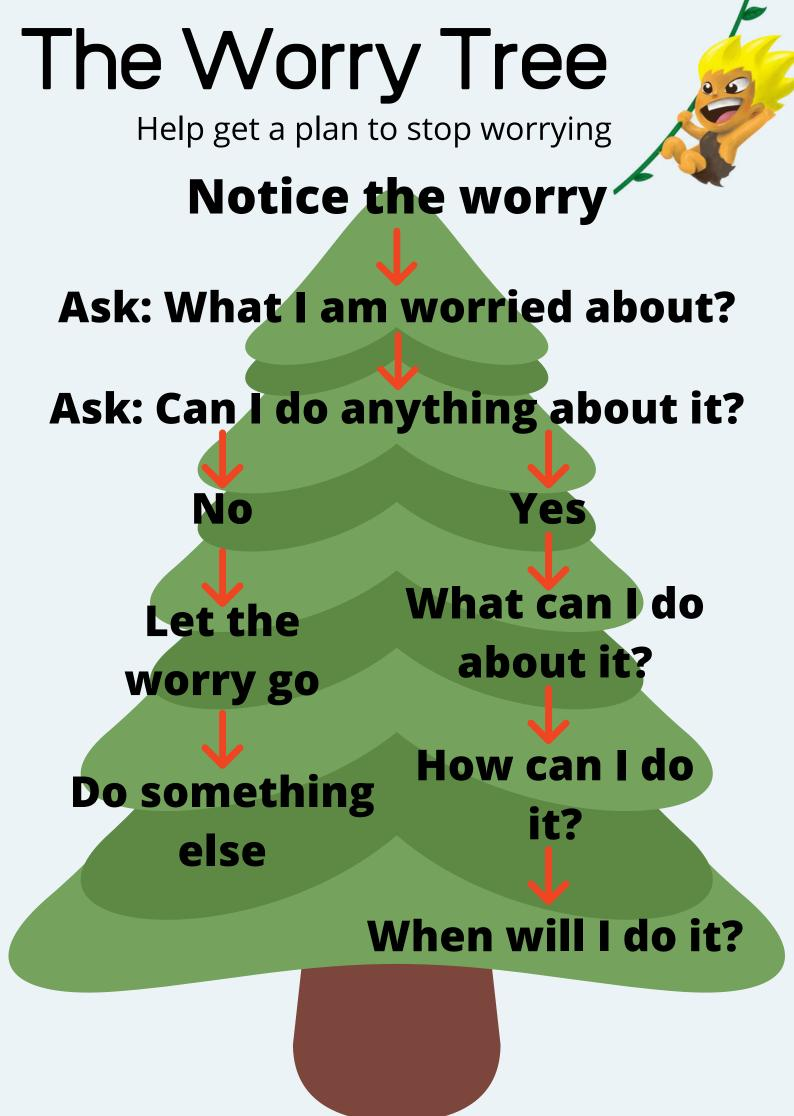
Notice what is around you right now and how different it is from the difficult or stressful situation

Saying goodbye to your worries

Try this if there are lots of thoughts and worries going round in your head.

Writing them down can be a good way to help clear your mind.











Top tips to keep a healthy mind

Everyone worries sometimes, but this is normal. There are lots of things you can do to help with your worries.



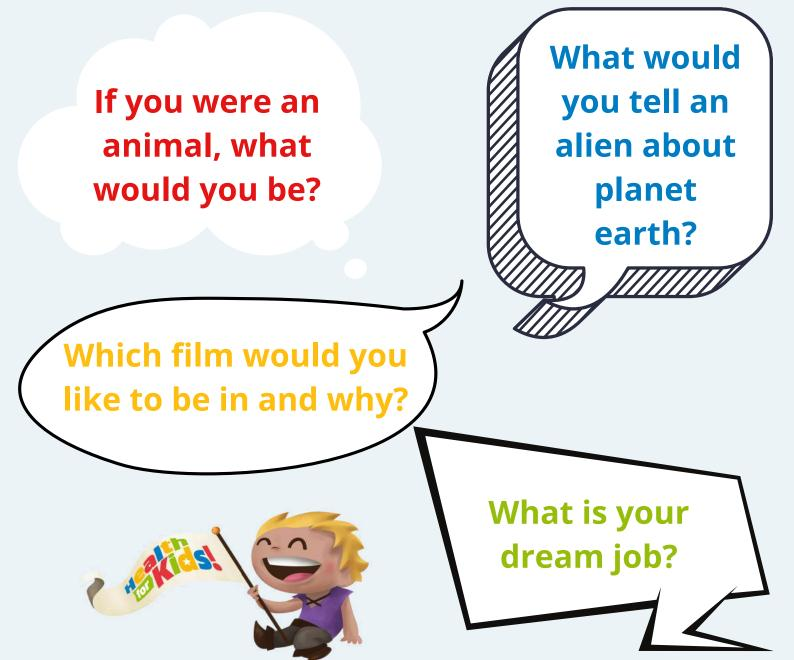
www.healthforkids.co.uk

Staying connected

It's so important to keep talking, letting people know how you're feeling and also having some fun conversations with your family too


Let's get talking

Try these conversation starters with your family



Family and friends

Write them a little note on this postcard to let them know how you're feeling





You can show it to them the next time you see them


Things to do Discover so


Discover some fun activities to keep you entertained

Colour me in!










Things to look forward to...

Having things to look forward to is great.

What's on your list?



Let's get active There's lots of fun online resources to help you get active at home



P.E with Joe





<u>Andy's Wild</u> <u>Workouts</u>

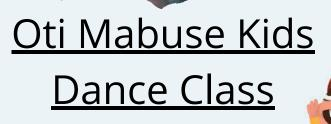
10 Minute Shake up game

Change4Ufe and Disney have teamed up again to bring you new Shake Up games inspired by Disney and Pixar's Top Story 4 and incredibles 2, and Disney's The Lion King and Frizen. These To-minute bursts of fun will really get your kids moving and count towards the 60 active minutes they need every day!



Play our new Shake Up games!





<u>Change4Life 10 min</u> <u>Shake Up Games</u>





Developed by

Oliver Kyle, Digital Engagement Lead, Healthy Together, Leicestershire Partnership NHS Trust

With thanks to

The Public Health (School) Nursing teams at Leicestershire Partnership NHS Trust



www.healthforkids.co.uk